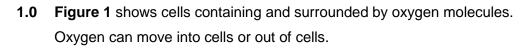
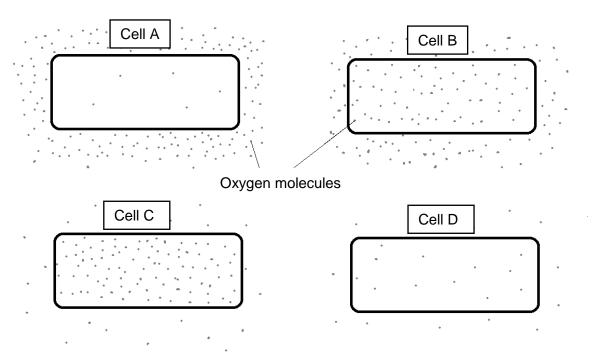


4-1 Cell biology – Biology



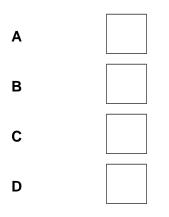




1.1 Into which cell, A, B, C or D, will oxygen move the fastest?

[1 mark]

Tick **one** box.





1.2 Use words from the box to complete the sentences.

[2 marks]

	active transport	diffusion	membranes	
	mitochondria	nuclei	osmosis	
0>	kygen is taken into cells	by the process of		
Th	e parts of cells that use	the most oxygen are	·	
W	hich process produces o	oxygen in some cells?		
Tio	ck one box.		F/	1 mark]
Di	ffusion		L	r markj
Pł	otosynthesis			
Pr	otein synthesis			
	Γ			

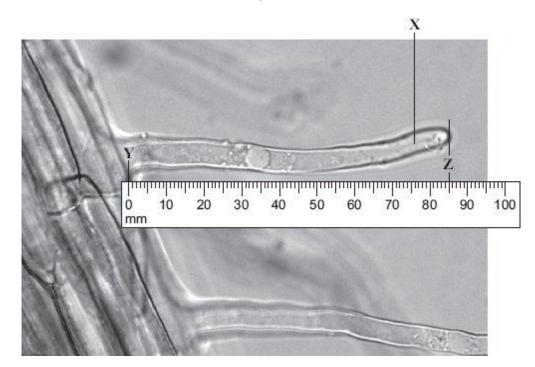
Respiration

1.3



2.0 Figure 2 shows part of the surface of a plant root.

Figure 2



2.1 There are hundreds of structure X on each root.What is the name of structure X?

[1 mark]

2.2 The photograph shows the root magnified 100 times. The distance between **Y** and **Z** in the photograph is the length of structure **X**.

Calculate the actual length of Y-Z.

[1 mark]

Actual length Y–Z = _____ mm

2.3 Structure X is very small. There are hundreds of structures like X on a plant root.Explain how this helps the plant.

[2 marks]



3.0 Figure 3 shows muscle cells from the wall of the stomach, as seen through a light microscope.

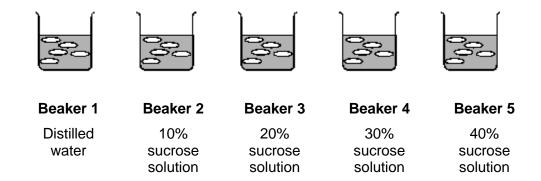
	Figure 3 Mitochondria 0.1 mm	
	Describe the function of muscle cells in the wall of the stomach.	[2 marl
	Figure 3 is highly magnified. The scale bar in Figure 3 represents 0.1 mm. Calculate the magnification of the cells in Figure 3 .	
	Magnification =	
	The muscle cells in Figure 3 contain many mitochondria. What is the function of mitochondria?	[1 ma
	The muscle cells also contain many ribosomes. The ribosomes cannot be seen in Figure 3 . What is the function of a ribosome?	 [1 ma
5		[1 n
	Suggest why the ribosomes cannot be seen through a light microscope.	[1 m



4.0 Some students set up an experiment to find the concentration of sucrose solution in potato cells.

The students used discs of potato cut to the same size and weighing approximately 10 grams.

The discs were put into each of five beakers.



4.1 After two hours the students carefully dried the potato disks with paper towel before reweighing the discs.

Why did the students dry the potato before weighing it?

[1 mark]

- _____
- **4.2** The students calculated the percentage gain or loss in mass of potato.

The students' results are shown in the Table 1.

10010 1	Та	ble	e 1
---------	----	-----	-----

	Beaker 1	Beaker 2	Beaker 3	Beaker 4	Beaker 5
Final mass in g	13.0	12.2	9.0	7.9	7.3
Initial mass in g	10.0	10.6	10.0	10.1	10.4
Percentage gain or loss in mass	Gain 30%	Gain 15.1%	Loss 10%	Loss 21.8%	

Calculate the percentage loss of mass in beaker 5.

[3 marks]

Percentage loss of mass: ______%

4.3 Predict the concentration of sucrose solution in the potato cells. Use the results in **Table 1**.

[1 mark]

Concentration of sucrose solution: ______%



5.0 Some scientists investigated the rates of absorption of different sugars by the small intestine.

In one experiment they used a piece of normal intestine.

In a second experiment they used a piece of intestine poisoned by cyanide.

Cyanide is poisonous because it prevents respiration.

Table 2 shows their results.

	Relative rates of absorption		
Sugar	Normal intestine	Intestine poisoned by cyanide	
Glucose	1.00	0.33	
Galactose	1.10	0.53	
Xylose	0.30	0.31	
Arabinose	0.29	0.29	

Table 2

5.1 Name two sugars from Table 2 which can be absorbed by active transport.

[2 marks]

5.2 Use evidence from Table 2 to explain why you chose these sugars.

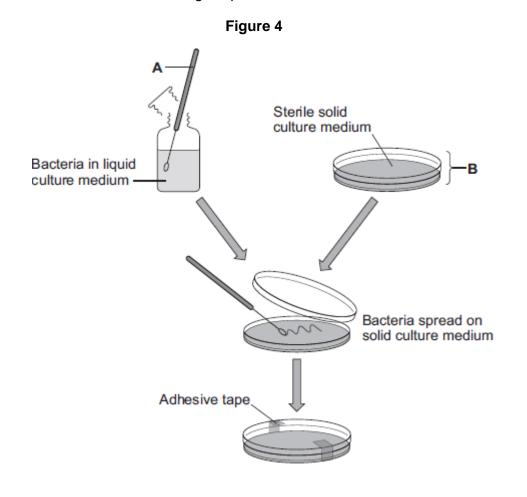
[4 marks]



5.3 All of the sugars named Table 2 can be absorbed by diffusion.Explain how information from Table 2 provides evidence for this.

[2 marks]

6.0 Figure 4 shows a method used to grow pure cultures of a bacterium.



6.1 Name apparatus A and apparatus B.

Apparatus A	
Apparatus B	

[2 marks]



6.2 State why apparatus A and apparatus B should be sterilised before they are used.

[1 mark]

6.3 How should apparatus A be sterilised?

	Tick one box.		[1 mark]
	Using enzymes		
	Using a flame		
	In an incubator		
6.4	•	ed to secure the lid on apparatus B . y the lid of apparatus B should be securely taped in place.	
			[1 mark]

6.5 What is the maximum temperature that should be used **in schools** to grow the bacteria in apparatus **B**?

Draw a ring around the correct answer.

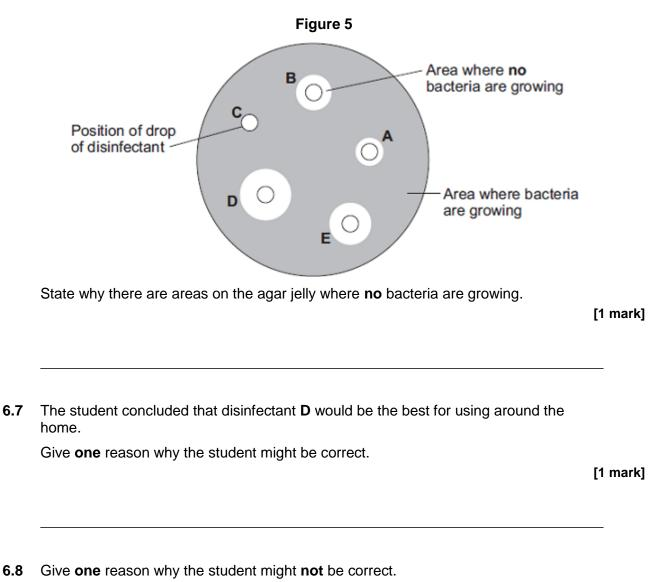
[1 mark]

15 °C 25 °C 55 °C 95 °C



6.6 In a second experiment, a student added one drop of each of five disinfectants, A, B, C, D and E, onto the culture.

Figure 5 shows the appearance of the Petri dish 3 days later.



[1 mark]



- **7.0** Bone marrow contains stem cells.
- 7.1 Explain why bone marrow can be called is tissue.

[2 marks]

7.2 Read the information about stem cells.

Stem cells are used to treat some human diseases.

Stem cells can be collected from early embryos. These stem cells have not begun to differentiate, so they could be used to produce any kind of cell, tissue or organ. The use of embryonic stem cells to treat human diseases is new and, for some diseases, trials on patients are happening now.

Stem cells can also be collected from adult bone marrow. The operation is simple but may be painful. Stem cells in bone marrow mainly differentiate to form blood cells. These stem cells have been used successfully for many years to treat some kinds of blood disease. Recently there have been trials of other types of stem cell from bone marrow. These stem cells are used to treat diseases such as heart disease.

Evaluate the use of stem cells from embryos or from adult bone marrow for treating human diseases.

You should give a conclusion to your evaluation.

[5 marks]



MARK SCHEME

Qu No.		Extra Information	Marks
1.1	A		1
1.2	diffusion	in this order only	1
	mitochondria		1
1.3	Photosynthesis		1

Qu No.		Extra Information	Marks
2.1	root hair (cell)		1
2.2	0.85 (mm)		1
2.3	(root hair cells) give a larger surface area		1
	(therefore) more water / ions / salts are absorbed	do not allow food	1

Qu No.		Extra Information	Marks
3.1	(they) contract / shorten	do not allow expand	1
	to churn / move / mix food	accept they carry out peristalsis	1
3.2	400	accept in range 390 – 410	2
		allow one mark for answer in range 39 to 41 or 3900 to 4100	
3.3	to transfer energy for use	allow release / give / supply / provide energy allow make ATP	1
		do not allow make / produce / create energy	
3.4	to make protein / enzyme	ignore named protein	1
3.5	any one from, (ribosomes) are too small or very small light microscope does not have sufficient magnification / resolution (ribosomes) are smaller than mitochondria		1



Qu No.		Extra Information	Marks
4.1	so that any change in mass was not due to water on the outside of the potato		1
	or		
	so change in mass was due to changes inside the potato		
4.2	10.4 – 7.3 = 3.1(g)		1
	3.1(g) ÷ 10.4 = 0.29 or 0.3		1
	0.29 × 100 = 29 (% loss)	allow 29.8% or 30%	1
		correct answer with or without workings gains three marks	
4.3	between 10 and 20%		1

Qu No.		Extra Information	Marks	
5.1	glucose		1	
	galactose		1	
5.2				
Level 2	A detailed and logical explanation is given which identifies the evidence from the table and links this to the explanation. Logical links are made and scientific terms are used accurately.			
Level 1	Discrete, relevant statements are made. The be made.	logic may be unclear and links may not	1-2	
	No relevant content		0	
Indicativ	ve content			
• 8	 <i>idence</i> absorption is reduced by cyanide or absorption is higher when there is no cyanide 			
• t	ney are absorbed faster (than the other sugars)			
Explana	tion			
• 8	ctive transport needs energy			
•	ess or no energy is available / released if cyan	ide is present		
•	ess or no energy if less / no respiration			
5.3	all sugars can be absorbed when the cells / gut are poisoned or when there is no respiration		1	
	(because) diffusion does not need an energy supply		1	



Qu No.		Extra Information	Marks
6.1	(A) inoculating wire / loop		1
	(B) petri dish	allow (agar) plate	1
6.2	to kill (unwanted) bacteria / microorganisms / microbes	allow fungi ignore viruses / germs	1
6.3	Using a flame		1
6.4	any one from, so bacteria / microorganisms / microbes / pathogens / fungi (growing in dish) do not get out so bacteria / microorganisms / microbes / pathogens / fungi (from the air) do not get in.	ignore reference to gases ignore viruses / germs ignore viruses / germs	1
6.5	25 °C		1
6.6	bacteria have been killed / destroyed		1
6.7	largest area / space where no bacteria are growing	allow most bacteria killed	1
6.8	(need more evidence as) D may be harmful to people / animals / surfaces	ignore ref to cost / dangerous or harmful unqualified	1



Qu No.		Extra Information	Marks
7.1	group / collection of cells		1
	which work together to produce blood cells		1
7.2	any four from:		
	embryo stem cells – examples of	For all 4 marks to be awarded, there	4
	pros	must be at least 1 pro and 1 con	
	can treat a wide variety / lots of diseases / problems		
	many available / plentiful		
	using them better than wasting thempainless		
	cons		
	(possible) harm / death to embryo	allow long term effects not known	
	 (relatively) untested / unreliable / may not work 	or may be more risky	
	• embryo can't be 'asked' / 'embryo rights' idea		
	adult bone marrow stem cells – examples of		
	pros		
	 no ethical issues (in collection) or permission given 	allow does not kill (donor) / low risk	
	quick recovery		
	(relatively) safe		
	well tried / tested / know they work		
	cons		
	operation hazards eg infection		
	• few types of cell / tissue produced or few diseases / problems treated		
	painful so may deter donors		
	Conclusion to evaluation:		1
	A reasoned conclusion from the evidence		